MICHELIN XHA2

Give comfort to your bottomline

Enhanced productivity Enhanced safety Enhanced comfort Better for environment



MICHELIN XHA2

The new generation XHA, the MI

XHA

7 ENHANCED PRODUCTIVITY

LONGER TREAD LIFE

Up to 9% deeper tread pattern
Increased tread volume for additional wear life
Increased resistance to damages



More Sidewall Protection

• New sidewall design for enhanced reinforcement and protection



XHA2


CROWN PROTECTION

- Increased tread depth -
- Robust shoulder design

Optimised Retreading

- Flatter protection plies enabling easier buffing
- Strong casing reliability

7 ENHANCED SAFETY



REDUCED FLATS DUE TO SIDEWALL CUTS

• Special rubber compound prevents small cuts from expanding towards the air chamber

MAXIMIZED STABILITY



• Larger footprint



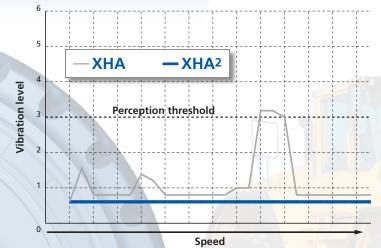
CHELIN reference for L3 loaders

7 ENHANCED COMFORT

VIBRATIONS REDUCED BY 50% OR MORE!

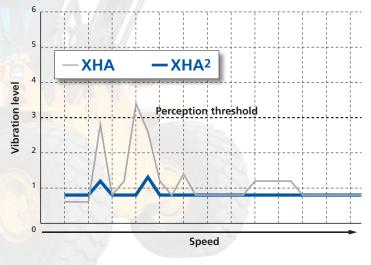
• New patented tread design enables a smooth contact on the ground

VIBRATION TEST (unloaded machine)



TEST CONDITIONS: Loader power: 200 kw Total weight unloaded: 26 000 kg Total weight loaded: 35 500 kg Tyre size: 26.5 R 25 XHA2 Tyre Pressure: Front: 3.75 bar Rear: 2.25 bar

VIBRATION TEST (loaded machine)



7 BETTER FOR THE ENVIRONMENT

REDUCED TYRE WEIGHT THANKS TO

- INNOVATIVE DESIGN AND MATERIALS
- reduced fuel consumption
- fewer raw materials consumed


LONGER TREAD LIFE AND OPTIMISED RETREADING

• fewer tires in the scrap pile

FREE OF AROMATIC OILS

ISO 14001 CERTIFICATION

• MICHELIN XHA2 tyres are manufactured in our ISO 14001 certified factories, whose environmental impact has been reduced of more than 16% since 2005. (*Michelin Environmental Footprint*)



MICHELIN XHA2



7 SAME EXCELLENT MOBILITY AND TRACTION AS XHA

7 COMPATIBLE WITH XHA

7 NON DIRECTIONAL TREAD PATTERN

RANGE FOR L3 LOADERS

| | Sizes | Tread depth | |
|---|--|-------------|-----------------------|
| | | mm | 32 rd inch |
| | 15.5 R 25 XHA TL * | 26 | 32.8 |
| | 17.5 R 25 XHA TL * | 29 | 36.5 |
| | 20.5 R 25 XHA2 TL * 186 A2 | 33 | 42 |
| | 23.5 R 25 XHA ² TL * 195 A2 | 36 | 45 |
| | 26.5 R 25 XHA2 TL ** 209 A2 | 41 | 52 |
| | 29.5 R 25 XHA2 TL ** 211 A2 | 43 | 54 |
| w | 875/65 R 29 XHA2 TL ** 214 A2 | 49 | 62 |

855 200 507 RCS Clermont-Ferrand Edition 7448 Gb (2012-04) - Ref. 0509253 fusium _{F25403} - Tei. or 73 73 25 25

NE!

MAXIMISED RETREADABILITY THANKS TO THE EXTREMELY ROBUST CASING (##)

(##) provided that the worn tyre answers criteria of retreading and/or repair.

BENEFITS OF THE MICHELIN® RADIAL TECHNIQUE

- longer tyre life
 - better traction on all types of surface
 - lower fuel consumption
 - improved comfort
 - increased resistance to punctures / flats
 - increased heat resistance



www.michelinearthmover.com