

THE MICHELIN® X ONE® MULTI ENERGY T PRE-MOLD RETREAD



A SmartWay® verified trailer position retread which ensures the right balance of outstanding removal mileage, reduced irregular wear and fuel efficiency, optimized for regional applications.

Verified



BENEFITS:

Outstanding Mileage

Excellent removal mileage

 Tread Depth Full 15/32nds of tread depth

Durability

Long life

- Winged Tread Provides maximum shoulder adhesion
- Waved Groove Bottoms Help prevent stone drilling

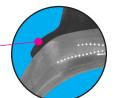
Irregular Wear Reduction

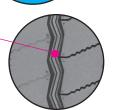
 Optimized Architecture Microsipes and a solid shoulder help resist irregular wear


SmartWay® Fuel Efficiency (2,3)

Improved Fuel Efficiency (4)

 Advanced Technology Compounds Designed to deliver low rolling resistance with excellent mileage







Tread Size	Metric	375/425(1)	385/435(1)
Tread Depth	Metric	12 mm	12 mm
	Inches	15/32"	15/32"

- (1) Tread widths with two measurements have wings. The first number is tread base width in mm. The second is the overall width, wing tip to tip.
- (2) Based on internal tests against SmartWay[®] requirements. For more information on SmartWay[®] verified technologies, go to US: www.epa.gov/smartway or CA: https://www.nrcan.gc.ca.
- (3) Based on industry standard rolling resistance testing of comparable tires & retreads. Actual results may vary, and may be impacted by many factors, to include road conditions, weather and environment, driver performance, etc.
- (4) Versus MICHELIN® X ONE® XTE® Pre-Mold Retread.



US: business.michelinman.com CA: michelintruck.com/en CA





US: business.michelinman.com/contact-us CA: michelintruck.com/en CA/contact-us



Michelin North America Inc., One Parkway South, Greenville, SC 29615 Michelin North America (Canada) Inc., 2500 Daniel Johnson Blvd., Suite 500, Laval (QC) H7T 2P6 Copyright © 2021 MNA(C)I. All rights reserved. Copyright © 2021 Michelin North America, Inc. All rights reserved. An Equal Opportunity Employer PDF Only (07/21)

