



LINE HAUL & REGIONAL APPLICATIONS

THE MICHELIN® XDHT® CUSTOM MOLD RETREAD



The MICHELIN® XDHT® Custom Mold Retread is a drive position retread designed for line haul and regional applications.

Line Haul	Regional	Urban	On/Off Road
<input checked="" type="checkbox"/> Recommended	<input checked="" type="checkbox"/> Recommended	<input type="checkbox"/> Acceptable	<input type="checkbox"/> Acceptable


BENEFITS:

Safety and Traction Performance –


Enhanced traction

- Solid shoulder design optimized for high scrub applications
- Block design optimized for high torque applications
- Available siped
- 23/32nds tread depth

Also available as a Pre-Mold Retread.




Casing Size	Tread Depth
11R22.5	23/32"
11R24.5	
275/80R22.5	
275/80R24.5	

 TO FIND OUT MORE
 US: business.michelinman.com
 CA: michelintruck.com/en_CA

 FIND US ON FACEBOOK
[michelintruck](https://www.facebook.com/michelintruck)

 VISIT US ON THE WEB
 US: business.michelinman.com/contact-us
 CA: michelintruck.com/en_CA/contact-us

 CONTACT US BY TELEPHONE
 US: 1-888-622-2306
 CA: 1-888-622-2306

Michelin North America Inc., One Parkway South, Greenville, SC 29615
 Michelin North America (Canada) Inc., 2500 Daniel Johnson Blvd., Suite 500, Laval (QC) H7T 2P6
 Copyright © 2021 MNA(C). All rights reserved.
 Copyright © 2021 Michelin North America, Inc. All rights reserved. An Equal Opportunity Employer PDF Only (07/21)

business.michelinman.com

